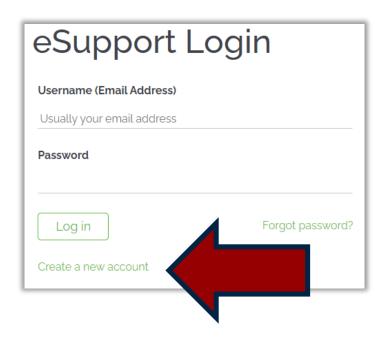




#### Open <a href="https://www.ptc.com/en/support">https://www.ptc.com/en/support</a> website

Click on Create a new account below the login section as shown below.



(If you do have a PTC account but cannot access it, click on the link below to log a web account problem)
 <a href="https://support.ptc.com/support/feedback/web-account.htm">https://support.ptc.com/support/feedback/web-account.htm</a>



# Complete all the required Fields marked with red Asterisk

- Information from the PTC software order fulfilment confirmation letter sent by PTC. (This information can also be found in an existing license file)
- Please see the two next slides as examples
- Complete all the information and click on Create Account

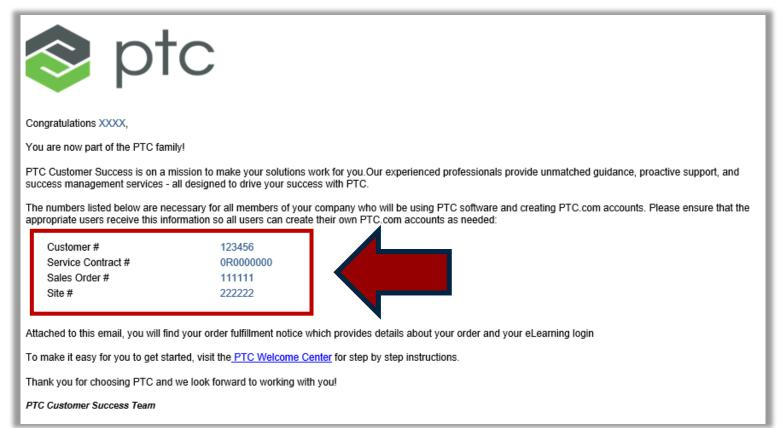
Create New PTC eSupport Account							
New Customer Partner Basic Education							
All fields marked with a * are requir	ed.	Customer Account: If you, or your company, have purchased a Global Support agreement with PTC, you are entitled to					
* First Name:		this account level.					
* Last Name:		If you already have a web account associated to one customer number, and would like to add it to another so					
* Title:		that you may use one email address and switch between customer numbers, please do not create a new eSupport					
* E-mail:  * Confirm E-mail:	This will be your username	account. Instead, go to Manage Company Settings, log in, and add the new customer number to your existing account.					
* Telephone:		Please refer to your PTC Software Order Fulfillment Letter					
* Address:		for information necessary to setup your PTC.com customer account, such as your Service Contract Number (SCN).					
* City:		Please click here if you need help with registration.					
State/Province:	~						
Zip/Postal Code:							
* Country/Region:	<b>~</b>						
* Preferred Language	English 🗸						
I would like to receive PTC product and services related e-mail: OYes   No							
* Password:							
* Confirm Password:							
You must complete this section to create a Customer Account to gain access to all Support entitled areas of PTC.com.							
Customer Number:							
Please supply one of the following pieces of information for verification.							
Service Contract Number (SCN):							
or Sales Order Number (SON):							
or							
Site Number:							
PTC Security Challenge							
Please enter the <u>underlined</u> numbers only, in order: 328481							
Reset Create Account							



#### **Example PTC software order fulfilment confirmation letter**

(This email will have been sent to the main contact for your company account at PTC)

- You will need the information in this email to register your account.
- If you do not have this information. Please contact INNEO





#### **Example license file**

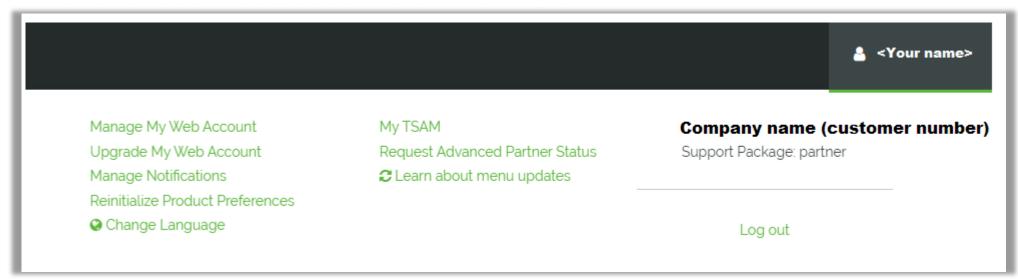
(items in red can be used to create account)

#						
#Your call number is 000000000						
#						
"						
#License Pack for Request ID 0000000						
#This License pack was requested by: PTC Host ID A0-B1-C2-D3-E4-F5 #						
# #	PTC License					
#	IMPORTANT	SOFTWARE LIC	ENSING INFORMATION			
#	Retain this for your records.					
#Customer:	Customer name.					
#Site:	Customer address line 1					
#	Customer address line 2					
#	Customer address line 3					
#	Customer address line 4					
#						
#Contact:	Main Contact Person at cus					
#Email:	Main Contact email address					
#Customer Number :	123456					
#Install Site No :	222222					
	*** Summary Table***********					
	D A0-B1-C2-D3-E4-F5	D	<b>-</b>	0 1 1		
#FeatureName Qty	Product	Release Type		Contract		
"	ense name	9.0	Ext 00/00/000	8A1367213		



#### Log into the PTC support site if not signed in.

- Click on your name in the top right hand corner
- Upgrade your account to become an administrator to
- Being an administrator will allow you to:
  - Download software
  - Retrieve and move licenses
  - Control other user's access control on the PTC site.







# Thank you!

© INNEO Solutions Ltd | www.inneo.co.uk